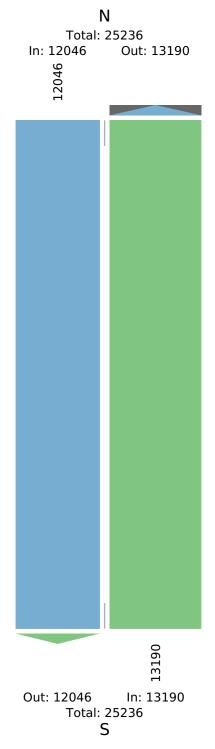
## Western Avenue South of Pershing Road - ATR Tue Apr 11, 2023 Full Length (12 AM-12 AM (+1)) All Classes (Lights, Articulated Trucks, Buses and Single-Unit Trucks) All Channels ID: 1056993, Location: 41.82137, -87.684818

	North South			Leg	
	Northbound		Southbound		Direction
1	Арр	Т	Арр	Т	Time
252	87	87	165	165	2023-04-11 12:00AM
17	55	55	115	115	1:00AM
149	90	90	59	59	2:00AM
214	159	159	55	55	3:00AM
433	349	349	84	84	4:00AM
96	781	781	186	186	5:00AM
135	1011	1011	339	339	6:00AM
147	947	947	530	530	7:00AM
153	967	967	568	568	8:00AM
124	770	770	470	470	9:00AM
120	698	698	509	509	10:00AM
116	602	602	559	559	11:00AM
132	686	686	635	635	12:00PM
138	774	774	613	613	1:00PM
1604	850	850	754	754	2:00PM
166	680	680	985	985	3:00PM
169	645	645	1045	1045	4:00PM
170	688	688	1021	1021	5:00PM
1472	579	579	893	893	6:00PM
122	507	507	720	720	7:00PM
102	458	458	562	562	8:00PM
86	389	389	478	478	9:00PM
679	274	274	405	405	10:00PM
44	144	144	296	296	11:00PM
2523	13190	13190	12046	12046	Total
	-	100%	-	100%	% Approach
	52.3%	52.3%	47.7%	47.7%	% Total
23273	12109	12109	11164	11164	Lights
92.2%	91.8%	91.8%	92.7%	92.7%	% Lights
873	519	519	354	354	Articulated Trucks
3.5%	3.9%	3.9%	2.9%	2.9%	% Articulated Trucks
109	562	562	528	528	Buses and Single-Unit Trucks
4.3%	4.3%	4.3%	4.4%	4.4%	% Buses and Single-Unit Trucks

\*T: Thru

Western Avenue South of Pershing Road - ATR Tue Apr 11, 2023 Full Length (12 AM-12 AM (+1)) All Classes (Lights, Articulated Trucks, Buses and Single-Unit Trucks) All Channels ID: 1056993, Location: 41.82137, -87.684818

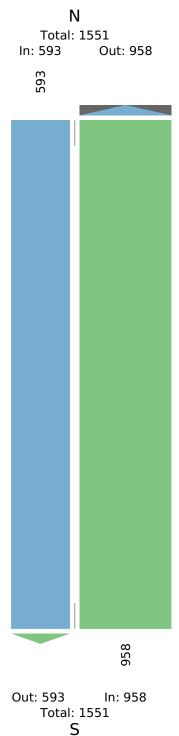


Western Avenue South of Pershing Road - ATR Tue Apr 11, 2023 AM Peak (7:45 AM - 8:45 AM) All Classes (Lights, Articulated Trucks, Buses and Single-Unit Trucks) All Channels ID: 1056993, Location: 41.82137, -87.684818

Leg	North		South		
Direction	Southbound		Northbound		
Time	Т	Арр	Т	Арр	Int
2023-04-11 7:45AM	152	152	221	221	373
8:00AM	149	149	252	252	401
8:15AM	146	146	250	250	396
8:30AM	146	146	235	235	381
Total	593	593	958	958	1551
% Approach	100%	-	100%	-	-
% Total	38.2%	38.2%	61.8%	61.8%	-
PHF	0.975	0.975	0.950	0.950	0.967
Lights	531	531	881	881	1412
% Lights	89.5%	89.5%	92.0%	92.0%	91.0%
Articulated Trucks	14	14	44	44	58
% Articulated Trucks	2.4%	2.4%	4.6%	4.6%	3.7%
Buses and Single-Unit Trucks	48	48	33	33	81
% Buses and Single-Unit Trucks	8.1%	8.1%	3.4%	3.4%	5.2%

<sup>\*</sup>T: Thru

Western Avenue South of Pershing Road - ATR Tue Apr 11, 2023 AM Peak (7:45 AM - 8:45 AM) All Classes (Lights, Articulated Trucks, Buses and Single-Unit Trucks) All Channels ID: 1056993, Location: 41.82137, -87.684818




Western Avenue South of Pershing Road - ATR Tue Apr 11, 2023 Midday Peak (1 PM - 2 PM) All Classes (Lights, Articulated Trucks, Buses and Single-Unit Trucks) All Channels ID: 1056993, Location: 41.82137, -87.684818

Leg	North		South		
Direction	Southbound		Northbound		
Time	Т	Арр	Т	Арр	Int
2023-04-11 1:00P	A 156	156	186	186	342
1:15P	A 135	135	186	186	321
1:30P	A 146	146	209	209	355
1:45P	4 176	176	193	193	369
Tot	<b>d</b> 613	613	774	774	1387
% Approac	h 100%	-	100%	-	-
% Tot	d 44.2%	44.2%	55.8%	55.8%	-
PH	<b>F</b> 0.871	0.871	0.926	0.926	0.940
Ligh	s 550	550	675	675	1225
% Ligh	s 89.7%	89.7%	87.2%	87.2%	88.3%
Articulated Truck	s 37	37	43	43	80
% Articulated Truck	s 6.0%	6.0%	5.6%	5.6%	5.8%
Buses and Single-Unit Truck	<b>s</b> 26	26	56	56	82
% Buses and Single-Unit Truck	<b>5</b> 4.2%	4.2%	7.2%	7.2%	5.9%

<sup>\*</sup>T: Thru

Western Avenue South of Pershing Road - ATR Tue Apr 11, 2023 Midday Peak (1 PM - 2 PM) All Classes (Lights, Articulated Trucks, Buses and Single-Unit Trucks) All Channels ID: 1056993, Location: 41.82137, -87.684818



## Western Avenue South of Pershing Road - ATR

Tue Apr 11, 2023 PM Peak (4:45 PM - 5:45 PM) - Overall Peak Hour All Classes (Lights, Articulated Trucks, Buses and Single-Unit Trucks) All Channels ID: 1056993, Location: 41.82137, -87.684818

Leg	North		South		
Direction	Southbound		Northbound		
Time	Т	Арр	Т	Арр	Int
2023-04-11 4:45PM	264	264	151	151	415
5:00PM	256	256	164	164	420
5:15PM	261	261	184	184	445
5:30PM	247	247	191	191	438
Total	1028	1028	690	690	1718
% Approach	100%	-	100%	-	-
% Total	59.8%	59.8%	40.2%	40.2%	-
PHF	0.973	0.973	0.903	0.903	0.965
Lights	988	988	658	658	1646
% Lights	96.1%	96.1%	95.4%	95.4%	95.8%
Articulated Trucks	15	15	12	12	27
% Articulated Trucks	1.5%	1.5%	1.7%	1.7%	1.6%
Buses and Single-Unit Trucks	25	25	20	20	45
% Buses and Single-Unit Trucks	2.4%	2.4%	2.9%	2.9%	2.6%

<sup>\*</sup>T: Thru

Western Avenue South of Pershing Road - ATR Tue Apr 11, 2023 PM Peak (4:45 PM - 5:45 PM) - Overall Peak Hour All Classes (Lights, Articulated Trucks, Buses and Single-Unit Trucks) All Channels ID: 1056993, Location: 41.82137, -87.684818

Ν Total: 1718 In: 1028 Out: 690 1028 690 Out: 1028 In: 690 Total: 1718 S