Tue Apr 11, 2023

Full Length (12 AM-12 AM (+1))

All Classes (Lights, Articulated Trucks, Buses and Single-Unit

Trucks) All Channels

ID: 1056992, Location: 41.825157, -87.684857

Provided by: Fish Transportation Group Inc. 1950 N Washington Street, Suite 211, Naperville, IL, 60563, US

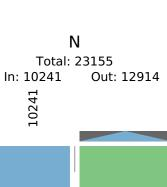
			South		North	eg
			Northbound		Southbound	Direction
	p Int	Арр	T	Арр	T	`ime
232	'8	78	78	154	154	2023-04-11 12:00AM
158	8	58	58	100	100	1:00AM
129	7	77	77	52	52	2:00AM
210	4	154	154	56	56	3:00AM
405	:6	326	326	79	79	4:00AM
927	9	749	749	178	178	5:00AM
1340	1	1001	1001	339	339	6:00AM
1507	3	1003	1003	504	504	7:00AM
1550	0	1000	1000	550	550	8:00AM
1243	7	797	797	446	446	9:00AM
1175	4	694	694	481	481	10:00AM
1069	6	576	576	493	493	11:00AM
1226	7	677	677	549	549	12:00PM
1263	6	736	736	527	527	1:00PM
1395	3	783	783	612	612	2:00PM
1454	4	674	674	780	780	3:00PM
1500	1	691	691	809	809	4:00PM
1425	8	678	678	747	747	5:00PM
1296	1	561	561	735	735	6:00PM
1028	3	453	453	575	575	7:00PM
874	.1	411	411	463	463	8:00PM
766	8	348	348	418	418	9:00PM
591	6	256	256	335	335	10:00PM
392	3	133	133	259	259	11:00PM
23155	4	12914	12914	10241	10241	Total
-	-	-	100%	-	100%	% Approach
-	%	55.8%	55.8%	44.2%	44.2%	% Total
21143	8	11788	11788	9355	9355	Lights
91.3%	%	91.3%	91.3%	91.3%	91.3%	% Lights
907	3	523	523	384	384	Articulated Trucks
3.9%	%	4.0%	4.0%	3.7%	3.7%	% Articulated Trucks
1105	3	603	603	502	502	Buses and Single-Unit Trucks
4.8%	%	4.7%	4.7%	4.9%	4.9%	% Buses and Single-Unit Trucks

^{*}T: Thru

Tue Apr 11, 2023
Full Length (12 AM-12 AM (+1))
All Classes (Lights, Articulated Trucks, Buses and Single-Unit Trucks)

All Channels


ID: 1056992, Location: 41.825157, -87.684857



Provided by: Fish Transportation Group Inc.

1950 N Washington Street, Suite 211,

Naperville, IL, 60563, US



Out: 10241 In: 12914 Total: 23155 S

Tue Apr 11, 2023 AM Peak (7:30 AM - 8:30 AM) - Overall Peak Hour All Classes (Lights, Articulated Trucks, Buses and Single-Unit Trucks) All Channels Provided by: Fish Transportation Group Inc. 1950 N Washington Street, Suite 211, Naperville, IL, 60563, US

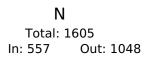
ID: 1056992, Location: 41.825157, -87.684857

Leg	North		South		
Direction	Southbound		Northbound		
Time	T	Арр	T	Арр	Int
2023-04-11 7:30AM	132	132	272	272	404
7:45AM	128	128	248	248	376
8:00AM	156	156	261	261	417
8:15AM	141	141	267	267	408
Total	557	557	1048	1048	1605
% Approach	100%	-	100%	-	-
% Total	34.7%	34.7%	65.3%	65.3%	-
PHF	0.893	0.893	0.963	0.963	0.962
Lights	496	496	976	976	1472
% Lights	89.0%	89.0%	93.1%	93.1%	91.7%
Articulated Trucks	14	14	35	35	49
% Articulated Trucks	2.5%	2.5%	3.3%	3.3%	3.1%
Buses and Single-Unit Trucks	47	47	37	37	84
% Buses and Single-Unit Trucks	8.4%	8.4%	3.5%	3.5%	5.2%

^{*}T: Thru

Tue Apr 11, 2023 AM Peak (7:30 AM - 8:30 AM) - Overall Peak Hour All Classes (Lights, Articulated Trucks, Buses and Single-Unit Trucks) All Channels

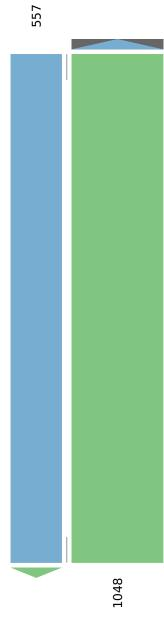
ID: 1056992, Location: 41.825157, -87.684857



Provided by: Fish Transportation Group Inc.

1950 N Washington Street, Suite 211,

Naperville, IL, 60563, US



Out: 557 In: 1048 Total: 1605 S

Tue Apr 11, 2023 Midday Peak (1 PM - 2 PM)

All Classes (Lights, Articulated Trucks, Buses and Single-Unit

Trucks) All Channels

ID: 1056992, Location: 41.825157, -87.684857

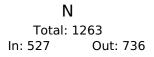
Provided by: Fish Transportation Group Inc. 1950 N Washington Street, Suite 211, Naperville, IL, 60563, US

Leg	North		South		
Direction	Southbound		Northbound		
Time	Т	Арр	T	Арр	Int
2023-04-11 1:00PM	125	125	180	180	305
1:15PM	128	128	167	167	295
1:30PM	135	135	199	199	334
1:45PM	139	139	190	190	329
Total	527	527	736	736	1263
% Approach	100%	-	100%	-	-
% Total	41.7%	41.7%	58.3%	58.3%	-
PHF	0.948	0.948	0.925	0.925	0.945
Lights	464	464	636	636	1100
% Lights	88.0%	88.0%	86.4%	86.4%	87.1%
Articulated Trucks	36	36	43	43	79
% Articulated Trucks	6.8%	6.8%	5.8%	5.8%	6.3%
Buses and Single-Unit Trucks	27	27	57	57	84
% Buses and Single-Unit Trucks	5.1%	5.1%	7.7%	7.7%	6.7%

^{*}T: Thru

Tue Apr 11, 2023 Midday Peak (1 PM - 2 PM) All Classes (Lights, Articulated Trucks, Buses and Single-Unit Trucks) All Channels

ID: 1056992, Location: 41.825157, -87.684857



Provided by: Fish Transportation Group Inc.

1950 N Washington Street, Suite 211,

Naperville, IL, 60563, US



Out: 527 In: 736 Total: 1263 S

Tue Apr 11, 2023 PM Peak (3:30 PM - 4:30 PM)

All Classes (Lights, Articulated Trucks, Buses and Single-Unit

Trucks)
All Channels

ID: 1056992, Location: 41.825157, -87.684857

Provided by: Fish Transportation Group Inc. 1950 N Washington Street, Suite 211, Naperville, IL, 60563, US

Leg		North		South		
Direction		Southbound		Northbound		
Time		Т	Арр	T	Арр	Int
2023	3-04-11 3:30PM	181	181	183	183	364
	3:45PM	196	196	185	185	381
	4:00PM	203	203	189	189	392
	4:15PM	206	206	172	172	378
	Total	786	786	729	729	1515
	% Approach	100%	-	100%	-	-
	% Total	51.9%	51.9%	48.1%	48.1%	-
	PHF	0.954	0.954	0.964	0.964	0.966
	Lights	742	742	667	667	1409
	% Lights	94.4%	94.4%	91.5%	91.5%	93.0%
Art	iculated Trucks	23	23	24	24	47
% Art	iculated Trucks	2.9%	2.9%	3.3%	3.3%	3.1%
Buses and Sing	gle-Unit Trucks	21	21	38	38	59
% Buses and Sing	gle-Unit Trucks	2.7%	2.7%	5.2%	5.2%	3.9%

^{*}T: Thru

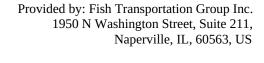
Tue Apr 11, 2023 PM Peak (3:30 PM

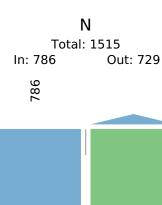
PM Peak (3:30 PM - 4:30 PM)

Trucks)

All Channels

ID: 1056992, Location: 41.825157, -87.684857





729

Out: 786 In: 729 Total: 1515 S