Tue Aug 1, 2023 Full Length (10 AM-10 AM (+1))

All Classes (Lights, Single-Unit Trucks, Articulated Trucks, Buses,

Bicycles on Road)

All Channels

ID: 1095611, Location: 41.655566, -87.555081

Leg	North		South		
Direction	Southbound		Northbound		
Time	Т	App	T	Арр	Int
2023-08-01 10:00AM	493	493	601	601	1094
11:00AM	559	559	612	612	1171
12:00PM	549	549	618	618	1167
1:00PM	607	607	526	526	1133
2:00PM	689	689	585	585	1274
3:00PM	732	732	649	649	1381
4:00PM	916	916	677	677	1593
5:00PM	822	822	721	721	1543
6:00PM	643	643	514	514	1157
7:00PM	535	535	397	397	932
8:00PM	474	474	375	375	849
9:00PM	397	397	325	325	722
10:00PM	299	299	252	252	551
11:00PM	279	279	182	182	461
2023-08-02 12:00AM	192	192	102	102	294
1:00AM	123	123	95	95	218
2:00AM	80	80	84	84	164
3:00AM	102	102	120	120	222
4:00AM	149	149	286	286	435
5:00AM	252	252	541	541	793
6:00AM	331	331	554	554	885
7:00AM	333	333	519	519	852
8:00AM	356	356	512	512	868
9:00AM	406	406	414	414	820
Total	10318	10318	10261	10261	20579
% Approach	100%	-	100%	-	-
% Total	50.1%	50.1%	49.9%	49.9%	-
Lights	9445	9445	9451	9451	18896
% Lights	91.5%	91.5%	92.1%	92.1%	91.8%
Single-Unit Trucks	216	216	254	254	470
% Single-Unit Trucks	2.1%	2.1%	2.5%	2.5%	2.3%
Articulated Trucks	619	619	531	531	1150
% Articulated Trucks	6.0%	6.0%	5.2%	5.2%	5.6%
Buses	36	36	23	23	59
% Buses	0.3%	0.3%	0.2%	0.2%	0.3%
Bicycles on Road	2	2	2	2	4
% Bicycles on Road	0%	0%	0%	0%	0%
*T: Thru					

T: Thru

Tue Aug 1, 2023


Full Length (10 AM-10 AM (+1))

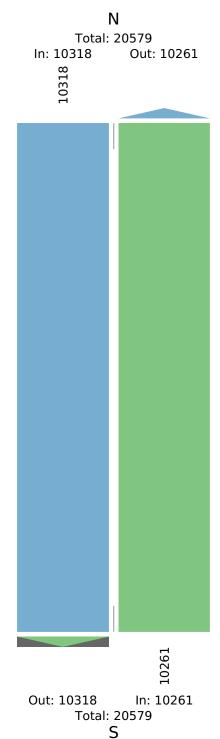
All Classes (Lights, Single-Unit Trucks, Articulated Trucks, Buses,

Bicycles on Road)

All Channels

ID: 1095611, Location: 41.655566, -87.555081





Tue Aug 1, 2023

AM Peak (Aug 01 2023 10AM - 11 AM)

All Classes (Lights, Single-Unit Trucks, Articulated Trucks, Buses,

Bicycles on Road)

All Channels

ID: 1095611, Location: 41.655566, -87.555081

Leg	North		South		
Direction	Southbound		Northbound		
Time	T	App	T	Арр	Int
2023-08-01 10:00AM	114	114	137	137	251
10:15AM	127	127	170	170	297
10:30AM	119	119	149	149	268
10:45AM	133	133	145	145	278
Total	493	493	601	601	1094
% Approach	100%	-	100%	-	-
% Total	45.1%	45.1%	54.9%	54.9%	-
PHF	0.927	0.927	0.884	0.884	0.921
Lights	430	430	528	528	958
% Lights	87.2%	87.2%	87.9%	87.9%	87.6%
Single-Unit Trucks	14	14	20	20	34
% Single-Unit Trucks	2.8%	2.8%	3.3%	3.3%	3.1%
Articulated Trucks	47	47	52	52	99
% Articulated Trucks	9.5%	9.5%	8.7%	8.7%	9.0%
Buses	2	2	1	1	3
% Buses	0.4%	0.4%	0.2%	0.2%	0.3%
Bicycles on Road	0	0	0	0	0
% Bicycles on Road	0%	0%	0%	0%	0%

^{*}T: Thru

ID: 1095611, Location: 41.655566, -87.555081

Tue Aug 1, 2023 AM Peak (Aug 01 2023 10AM - 11 AM) All Classes (Lights, Single-Unit Trucks, Articulated Trucks, Buses, Bicycles on Road) All Channels Provided by: Fish Transportation Group Inc. 1950 N Washington Street, Suite 211, Naperville, IL, 60563, US

N Total: 1094 In: 493 Out: 601

493



Out: 493 In: 601 Total: 1094 S

Tue Aug 1, 2023

Midday Peak (Aug 01 2023 12:15PM - 1:15 PM)

All Classes (Lights, Single-Unit Trucks, Articulated Trucks, Buses,

Bicycles on Road)

All Channels

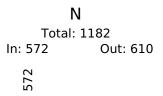
ID: 1095611, Location: 41.655566, -87.555081

Leg	North		South		
Direction	Southbound		Northbound		
Time	T	Арр	T	Арр	Int
2023-08-01 12:15PM	146	146	137	137	283
12:30PM	122	122	168	168	290
12:45PM	143	143	163	163	306
1:00PM	161	161	142	142	303
Total	572	572	610	610	1182
% Approach	100%	-	100%	-	-
% Total	48.4%	48.4%	51.6%	51.6%	-
PHF	0.888	0.888	0.906	0.906	0.965
Lights	504	504	551	551	1055
% Lights	88.1%	88.1%	90.3%	90.3%	89.3%
Single-Unit Trucks	21	21	33	33	54
% Single-Unit Trucks	3.7%	3.7%	5.4%	5.4%	4.6%
Articulated Trucks	45	45	23	23	68
% Articulated Trucks	7.9%	7.9%	3.8%	3.8%	5.8%
Buses	2	2	2	2	4
% Buses	0.3%	0.3%	0.3%	0.3%	0.3%
Bicycles on Road	0	0	1	1	1
% Bicycles on Road	0%	0%	0.2%	0.2%	0.1%

^{*}T: Thru

Tue Aug 1, 2023 Midday Peak (Aug 01 2023 12:15PM - 1:15 PM) All Classes (Lights, Single-Unit Trucks, Articulated Trucks, Buses, Bicycles on Road) All Channels


ID: 1095611, Location: 41.655566, -87.555081



Provided by: Fish Transportation Group Inc.

1950 N Washington Street, Suite 211,

Naperville, IL, 60563, US



Out: 572 In: 610 Total: 1182 S

Tue Aug 1, 2023

PM Peak (Aug 01 2023 4:30PM - 5:30 PM) - Overall Peak Hour

All Classes (Lights, Single-Unit Trucks, Articulated Trucks, Buses,

Bicycles on Road)

All Channels

ID: 1095611, Location: 41.655566, -87.555081

o a constant of the constant o	North		South		
Direction	Southbound		Northbound		
Time	T	Арр	T	Арр	Int
2023-08-01 4:30PM	240	240	192	192	432
4:45PM	226	226	195	195	421
5:00PM	240	240	190	190	430
5:15PM	199	199	177	177	376
Total	905	905	754	754	1659
% Approach	100%	-	100%	-	-
% Total	54.6%	54.6%	45.4%	45.4%	-
PHF	0.943	0.943	0.967	0.967	0.960
Lights	886	886	726	726	1612
% Lights	97.9%	97.9%	96.3%	96.3%	97.2%
Single-Unit Trucks	4	4	6	6	10
% Single-Unit Trucks	0.4%	0.4%	0.8%	0.8%	0.6%
Articulated Trucks	14	14	21	21	35
% Articulated Trucks	1.5%	1.5%	2.8%	2.8%	2.1%
Buses	1	1	1	1	2
% Buses	0.1%	0.1%	0.1%	0.1%	0.1%
Bicycles on Road	0	0	0	0	0
% Bicycles on Road	0%	0%	0%	0%	0%

^{*}T: Thru

Tue Aug 1, 2023

PM Peak (Aug 01 2023 4:30PM - 5:30 PM) - Overall Peak Hour

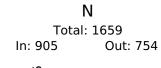
All Classes (Lights, Single-Unit Trucks, Articulated Trucks, Buses,

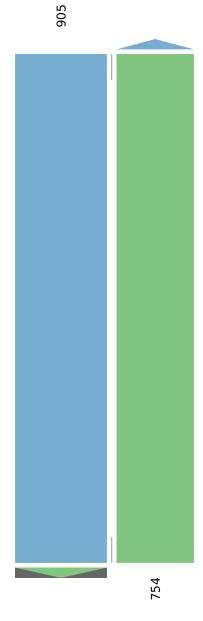
Bicycles on Road)

All Channels

ID: 1095611, Location: 41.655566, -87.555081

Provided by: Fish Transportation Group Inc. 1950 N Washington Street, Suite 211, Naperville, IL, 60563, US





Out: 905 In: 754 Total: 1659 S