
51st Street East of Lowe Avenue Driveway ATR - ATR Tue May 16, 2023 Full Length (1 PM-1 PM (+1)) All Classes (Lights, Articulated Trucks, Buses and Single-Unit Trucks) All Channels ID: 1070490, Location: 41.801741, -87.641325

Leg		North		South		
Direction		Southbound		Northbound		
Time		Т	Арр	Т	Арр	Int
2023-0	05-16 1:00PM	17	17	27	27	44
	2:00PM	38	38	12	12	50
	3:00PM	19	19	7	7	26
	4:00PM	13	13	6	6	19
	5:00PM	13	13	14	14	27
	6:00PM	15	15	8	8	23
	7:00PM	5	5	7	7	12
	8:00PM	4	4	8	8	12
	9:00PM	10	10	26	26	36
	10:00PM	26	26	14	14	40
	11:00PM	7	7	6	6	13
2023-05	5-17 12:00AM	3	3	4	4	7
	1:00AM	9	9	9	9	18
	2:00AM	8	8	6	6	14
	3:00AM	5	5	6	6	11
	4:00AM	3	3	17	17	20
	5:00AM	5	5	36	36	41
	6:00AM	22	22	10	10	32
	7:00AM	7	7	11	11	18
	8:00AM	6	6		8	14
	9:00AM	7	7	12	12	19
	10:00AM	8	8	10	10	18
	11:00AM	11	11	8	8	19
	12:00PM	12	12	11	11	23
	Total	273	273	283	283	556
	% Approach	100%	-	100%	-	-
	% Total	49.1%	49.1%	50.9%	50.9%	-
	Lights	207	207	221	221	428
	% Lights	75.8%	75.8%	78.1%	78.1%	77.0%
Artic	ulated Trucks	56	56	52	52	108
% Artic	ulated Trucks	20.5%	20.5%	18.4%	18.4%	19.4%
Buses and Single	e-Unit Trucks	10	10	10	10	20
% Buses and Single	e-Unit Trucks	3.7%	3.7%	3.5%	3.5%	3.6%


51st Street East of Lowe Avenue Driveway ATR - ATR Tue May 16, 2023 Full Length (1 PM-1 PM (+1)) All Classes (Lights, Articulated Trucks, Buses and Single-Unit Trucks) All Channels ID: 1070490, Location: 41.801741, -87.641325



51st Street East of Lowe Avenue Driveway ATR - ATR Tue May 16, 2023 Midday Peak (May 16 2023 1PM - 2 PM) All Classes (Lights, Articulated Trucks, Buses and Single-Unit Trucks) All Channels ID: 1070490, Location: 41.801741, -87.641325

Leg	North		South		
Direction	Southbound	Northbound			
Time	Т	Арр	Т	Арр	Int
2023-05-16 1:00PM	3	3	3	3	6
1:15PM	3	3	3	3	6
1:30PM	6	6	8	8	14
1:45PM	5	5	13	13	18
Total	17	17	27	27	44
% Approach	100%	-	100%	-	-
% Total	38.6%	38.6%	61.4%	61.4%	-
PHF	0.708	0.708	0.519	0.519	0.611
Lights	11	11	20	20	31
% Lights	64.7%	64.7%	74.1%	74.1%	70.5%
Articulated Trucks	4	4	5	5	9
% Articulated Trucks	23.5%	23.5%	18.5%	18.5%	20.5%
Buses and Single-Unit Trucks	2	2	2	2	4
% Buses and Single-Unit Trucks	11.8%	11.8%	7.4%	7.4%	9.1%

51st Street East of Lowe Avenue Driveway ATR - ATR Tue May 16, 2023 Midday Peak (May 16 2023 1PM - 2 PM) All Classes (Lights, Articulated Trucks, Buses and Single-Unit Trucks) All Channels ID: 1070490, Location: 41.801741, -87.641325



Total: 44 S

51st Street East of Lowe Avenue Driveway ATR - ATR

Tue May 16, 2023

Trucks)

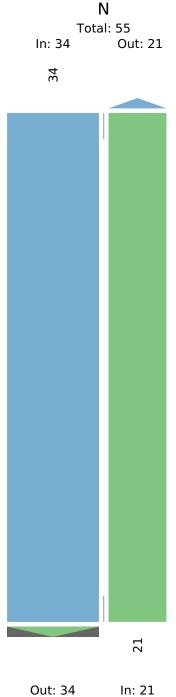
PM Peak (May 16 2023 1:45PM - 2:45 PM) - Overall Peak Hour All Classes (Lights, Articulated Trucks, Buses and Single-Unit

Provided by: Fish Transportation Group Inc. 1950 N Washington Street, Suite 211, Naperville, IL, 60563, US

All Channels ID: 1070490, Location: 41.801741, -87.641325

	South			North	Leg
1	Southbound Northbound		Southbound	Direction	
Int	Арр	Т	Арр	Т	Time
18	13	13	5	5	2023-05-16 1:45PM
6	2	2	4	4	2:00PM
8	3	3	5	5	2:15PM
23	3	3	20	20	2:30PM
55	21	21	34	34	Total
-	-	100%	-	100%	% Approach
-	38.2%	38.2%	61.8%	61.8%	% Total
0.598	0.404	0.404	0.425	0.425	PHF
42	16	16	26	26	Lights
76.4%	76.2%	76.2%	76.5%	76.5%	% Lights
8	3	3	5	5	Articulated Trucks
14.5%	14.3%	14.3%	14.7%	14.7%	% Articulated Trucks
5	2	2	3	3	Buses and Single-Unit Trucks
9.1%	9.5%	9.5%	8.8%	8.8%	% Buses and Single-Unit Trucks

51st Street East of Lowe Avenue Driveway ATR - ATR Tue May 16, 2023 PM Peak (May 16 2023 1:45PM - 2:45 PM) - Overall Peak Hour All Classes (Lights, Articulated Trucks, Buses and Single-Unit Trucks) All Channels ID: 1070490, Location: 41.801741, -87.641325



Total: 55 S

51st Street East of Lowe Avenue Driveway ATR - ATR

Wed May 17, 2023 AM Peak (May 17 2023 5:45AM - 6:45 AM) All Classes (Lights, Articulated Trucks, Buses and Single-Unit Trucks) All Channels ID: 1070490, Location: 41.801741, -87.641325

Leg	North		South		
Direction	Southbound		Northbound		
Time	Т	Арр	Т	Арр	Int
2023-05-17 5:45AM	0	0	20	20	20
6:00AM	2	2	2	2	4
6:15AM	1	1	2	2	3
6:30AM	19	19	3	3	22
Total	22	22	27	27	49
% Approach	100%	-	100%	-	-
% Total	44.9%	44.9%	55.1%	55.1%	-
PHF	0.289	0.289	0.338	0.338	0.557
Lights	20	20	25	25	45
% Lights	90.9%	90.9%	92.6%	92.6%	91.8%
Articulated Trucks	2	2	2	2	4
% Articulated Trucks	9.1%	9.1%	7.4%	7.4%	8.2%
Buses and Single-Unit Trucks	0	0	0	0	0
% Buses and Single-Unit Trucks	0%	0%	0%	0%	0%

51st Street East of Lowe Avenue Driveway ATR - ATR Wed May 17, 2023 AM Peak (May 17 2023 5:45AM - 6:45 AM) All Classes (Lights, Articulated Trucks, Buses and Single-Unit Trucks) All Channels ID: 1070490, Location: 41.801741, -87.641325

Ν Total: 49 ln: 22 Out: 27 22 27 Out: 22 ln: 27 Total: 49