Tue Apr 18, 2023

Full Length (11 AM-11 AM (+1))

All Classes (Lights, Articulated Trucks, Buses and Single-Unit

Trucks) All Channels

ID: 1058742, Location: 41.707359, -87.580681

Provided by: Fish Transportation Group Inc. 1950 N Washington Street, Suite 211, Naperville, IL, 60563, US

Leg	North		South		
Direction	Southbound		Northbound		
Time	T	Арр	T	Арр	Int
2023-04-18 11:00AM	73	73	81	81	154
12:00PM	89	89	82	82	171
1:00PM	74	74	84	84	158
2:00PM	62	62	79	79	141
3:00PM	47	47	74	74	121
4:00PM	50	50	58	58	108
5:00PM	44	44	48	48	92
6:00PM	31	31	51	51	82
7:00PM	47	47	30	30	77
8:00PM	28	28	32	32	60
9:00PM	28	28	30	30	58
10:00PM	46	46	35	35	81
11:00PM	27	27	37	37	64
2023-04-19 12:00AM	26	26	29	29	55
1:00AM	21	21	28	28	49
2:00AM	29	29	26	26	55
3:00AM	47	47	40	40	87
4:00AM	48	48	36	36	84
5:00AM	77	77	40	40	117
6:00AM	63	63	43	43	106
7:00AM	34	34	35	35	69
8:00AM	83	83	58	58	141
9:00AM	61	61	36	36	97
10:00AM	71	71	69	69	140
Total	1206	1206	1161	1161	2367
% Approach	100%	-	100%	-	-
% Total	51.0%	51.0%	49.0%	49.0%	-
Lights	446	446	415	415	861
% Lights	37.0%	37.0%	35.7%	35.7%	36.4%
Articulated Trucks	530	530	269	269	799
% Articulated Trucks	43.9%	43.9%	23.2%	23.2%	33.8%
Buses and Single-Unit Trucks	230	230	477	477	707
% Buses and Single-Unit Trucks	19.1%	19.1%	41.1%	41.1%	29.9%

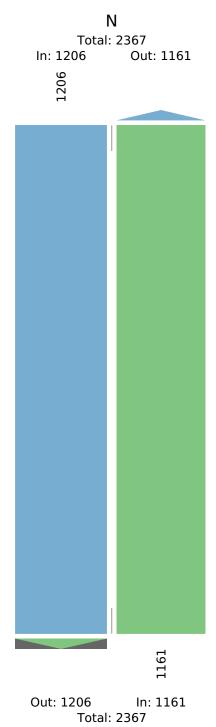
<sup>\*</sup>T: Thru

Tue Apr 18, 2023
Full Length (11 AM-11 AM (+1))
All Classes (Lights, Articulated Trucks, Buses and Single-Unit

Trucks) All Channels

ID: 1058742, Location: 41.707359, -87.580681

Provided by: Fish Transportation Group Inc. 1950 N Washington Street, Suite 211, Naperville, IL, 60563, US



S

Tue Apr 18, 2023 Midday Peak (Apr 18 2023 11:45AM - 12:45 PM) All Classes (Lights, Articulated Trucks, Buses and Single-Unit

Trucks)

All Channels

ID: 1058742, Location: 41.707359, -87.580681

ID: 1058/42, Location: 41	./0/359, -8/.580681					
Leg		North		South		
Direction		Southbound		Northbound		
Time		T	Арр	T	Арр	Int
	2023-04-18 11:45AM	21	21	25	25	46
	12:00PM	27	27	21	21	48
	12:15PM	20	20	18	18	38
	12:30PM	21	21	25	25	46
	Total	89	89	89	89	178
	% Approach	100%	-	100%	-	-
	% Total	50.0%	50.0%	50.0%	50.0%	-
	PHF	0.824	0.824	0.890	0.890	0.927
	Lights	21	21	28	28	49
	% Lights	23.6%	23.6%	31.5%	31.5%	27.5%
	Articulated Trucks	51	51	33	33	84
	% Articulated Trucks	57.3%	57.3%	37.1%	37.1%	47.2%
	Buses and Single-Unit Trucks	17	17	28	28	45

% Buses and Single-Unit Trucks

19.1%

19.1%

Provided by: Fish Transportation Group Inc. 1950 N Washington Street, Suite 211, Naperville, IL, 60563, US

31.5%

25.3%

31.5%

<sup>\*</sup>T: Thru

Tue Apr 18, 2023 Midday Peak (Apr 18 2023 11:45AM - 12:45 PM) All Classes (Lights, Articulated Trucks, Buses and Single-Unit Trucks) All Channels

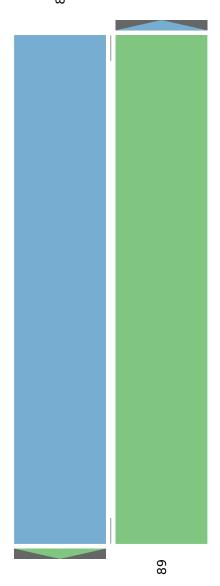
ID: 1058742, Location: 41.707359, -87.580681

N Total: 178 In: 89 Out: 89 Provided by: Fish Transportation Group Inc.

1950 N Washington Street, Suite 211,

Naperville, IL, 60563, US

89



Out: 89 In: 89 Total: 178 S

Tue Apr 18, 2023

PM Peak (Apr 18 2023 1:15PM - 2:15 PM) - Overall Peak Hour

All Classes (Lights, Articulated Trucks, Buses and Single-Unit

Trucks)

All Channels

ID: 1058742, Location: 41.707359, -87.580681

Provided by: Fish Transportation Group Inc. 1950 N Washington Street, Suite 211, Naperville, IL, 60563, US

Leg		North		South		
Direction		Southbound		Northbound		
Time		Т	Арр	T	Арр	Int
	2023-04-18 1:15PM	16	16	23	23	39
	1:30PM	25	25	24	24	49
	1:45PM	20	20	25	25	45
	2:00PM	21	21	25	25	46
	Total	82	82	97	97	179
	% Approach	100%	-	100%	-	-
	% Total	45.8%	45.8%	54.2%	54.2%	-
	PHF	0.820	0.820	0.970	0.970	0.913
	Lights	28	28	36	36	64
	% Lights	34.1%	34.1%	37.1%	37.1%	35.8%
	Articulated Trucks	42	42	22	22	64
%	6 Articulated Trucks	51.2%	51.2%	22.7%	22.7%	35.8%
Buses and	Single-Unit Trucks	12	12	39	39	51
% Buses and	Single-Unit Trucks	14.6%	14.6%	40.2%	40.2%	28.5%

<sup>\*</sup>T: Thru

Tue Apr 18, 2023

PM Peak (Apr 18 2023 1:15PM - 2:15 PM) - Overall Peak Hour

All Classes (Lights, Articulated Trucks, Buses and Single-Unit

Trucks) All Channels


ID: 1058742, Location: 41.707359, -87.580681

N Total: 179 In: 82 Out: 97 Provided by: Fish Transportation Group Inc.

1950 N Washington Street, Suite 211,

Naperville, IL, 60563, US

82



Out: 82 In: 97 Total: 179 S

Wed Apr 19, 2023

AM Peak (Apr 19 2023 8AM - 9 AM)

All Classes (Lights, Articulated Trucks, Buses and Single-Unit

Trucks)

All Channels

ID: 1058742, Location: 41.707359, -87.580681

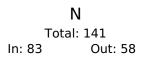
Provided by: Fish Transportation Group Inc. 1950 N Washington Street, Suite 211, Naperville, IL, 60563, US

Leg		North		South		
Direction		Southbound		Northbound		
Time		T	Арр	T	Арр	Int
2023	-04-19 8:00AM	16	16	13	13	29
	8:15AM	21	21	13	13	34
	8:30AM	23	23	13	13	36
	8:45AM	23	23	19	19	42
	Total	83	83	58	58	141
	% Approach	100%	-	100%	-	-
	% Total	58.9%	58.9%	41.1%	41.1%	-
	PHF	0.902	0.902	0.763	0.763	0.839
	Lights	42	42	23	23	65
	% Lights	50.6%	50.6%	39.7%	39.7%	46.1%
Art	iculated Trucks	24	24	21	21	45
% Art	iculated Trucks	28.9%	28.9%	36.2%	36.2%	31.9%
Buses and Sing	gle-Unit Trucks	17	17	14	14	31
% Buses and Sing	le-Unit Trucks	20.5%	20.5%	24.1%	24.1%	22.0%

<sup>\*</sup>T: Thru

Wed Apr 19, 2023 AM Peak (Apr 19 2023 8AM - 9 AM) All Classes (Lights, Articulated Trucks, Buses and Single-Unit Trucks) All Channels

ID: 1058742, Location: 41.707359, -87.580681



Provided by: Fish Transportation Group Inc.

1950 N Washington Street, Suite 211,

Naperville, IL, 60563, US



Out: 83 In: 58 Total: 141 S